FCSS

How to use the Floor Covering Standard Symbols?





European Floor Coverings Association

INTRODUCTION

Resilient, textile, laminate and modular-mechnical-locked floor coverings and the combination of these floorcoverings with underlays, have a number of specific characteristics and are classified in a number of use classes.

In order to make the classification and these specific characteristics understandable and recognizable to the consumer, graphic symbols have been developed.

Technical Committee CEN/TC 134 "Resilient, textile, laminate and modular mechanical locked floor coverings" has developped the CEN standard EN 15398 "Resilient, textile, laminate and modular mechanical locked floor coverings (MMF) – Floor covering standard symbols".

For practical reasons, only symbols for characteristics linked directly to a European or ISO Standard have been developed.

COPYRIGHT© NOTICE

The use of these symbols is free but the symbols are copyright protected by CEN. The symbols may not be altered, changed in any way except size and colour.

Similarly, no parts or elements of these symbols may be copied or redesigned in order to create new symbols not included in this document. The symbols can only be used when the corresponding product characteristic is tested or classified according to the related standard.

The symbols are available free of charge via <u>www.floorsymbols.com</u> On this website, you can find all necessary information. You can download true type fonts for all symbols as well as .jpg and .eps files of all symbols.

The symbols are ordered in 3 groups reflecting the 3 main product groups: textile (T), resiliet (R) and Laminate + MMF (L).

The file name indicates the name of the symbol and code (R,T or L) which indicate for which type of flooring the symbols can be used. Detailed information can be found this document. A charcater next to symbols indicates the keybord shortcut to the symbol when using the corresponding truetype font.





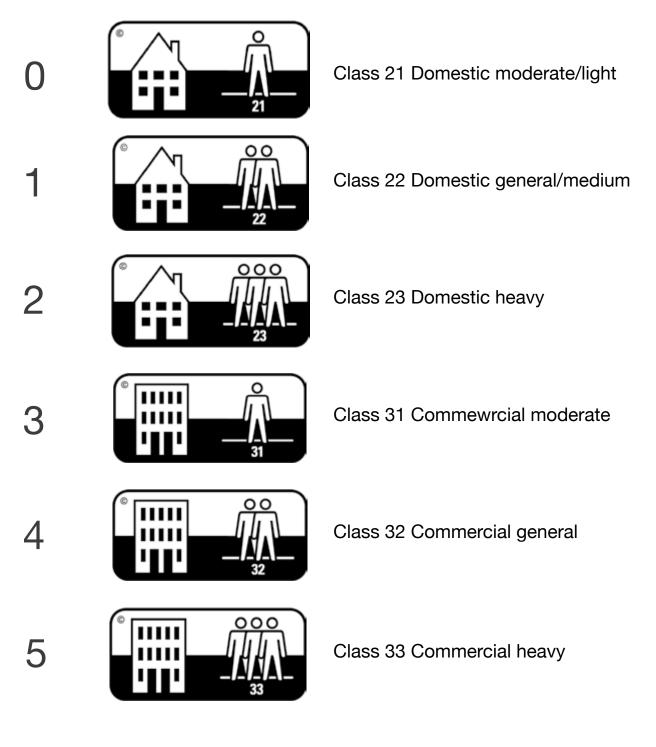
Inhaltsverzeichnis

Common symbols for <u>all floor coverings</u>	5
Common symbols for resilient floor coverings	6
Common symbols for <u>all floor coverings</u>	7 - 11
Common symbols for resilient and textile floor coverings	12
Common symbols for resilient and laminate floor coverings	13-14
Specific symbols for textile floor coverings	15 - 19
Specific symbols for resilient floor coverings	20
Specific symbols laminate floor coverings	21-24
Symbols for <u>CE-Labelling</u>	25 - 39

FCSS-Font: any

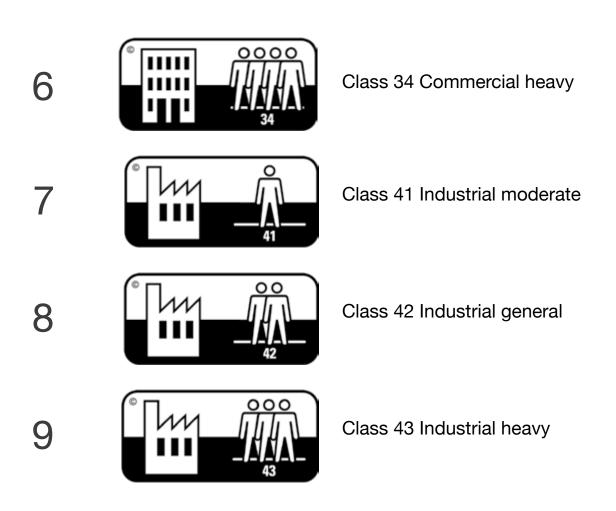
Use Classes

In EN ISO 10874 a classification system for different use classes is described, with references to the relevant product standards. In the following the pictograms, as defined in EN 15398 are listed.



Common symbols for resilient floor coverings

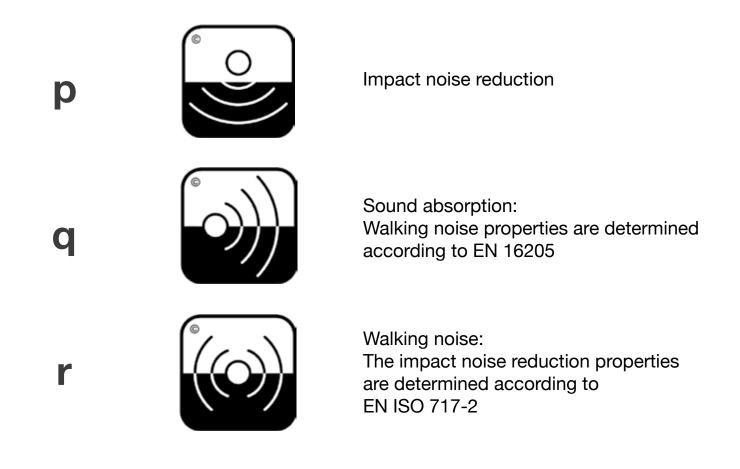
FCSS-Font: resilient



FCSS-Font: any

Acoustic properties

The sound absorption properties of textile resilient and laminate floor coverings are determined according to EN ISO 354, EN ISO 11654. The pictogram should be accompanied by the determined value.



FCSS-Font: any

EPD (Environmental Product Declaration)

Environmental claims according to EN ISO 14025, EN 15804 can be visualized with, the following pictogram:



Environmental Product Declaration

Light reflection

A new standard is currently under development.





Light reflection of floor covering

FCSS-Font: any

Castor chair suitability

The suitability for castor chair use of textile, resilient and laminate floor coverings is specified in EN 1307 (T), EN 985 (T), EN 14215 (T), EN 425 (R+L), EN 13329 (L), EN 14978 (L), EN 15468 (L).



Dimensional stability

The dimensional stability of textile, resilient and laminate floor coverings is specified in EN 669 (R), EN 13329 (L), EN 14978 (L), EN 15468 (L), EN 986 (T), EN 1307 (T).

U



Dimensional stability

FCSS-Font: any

Tile size

Ζ

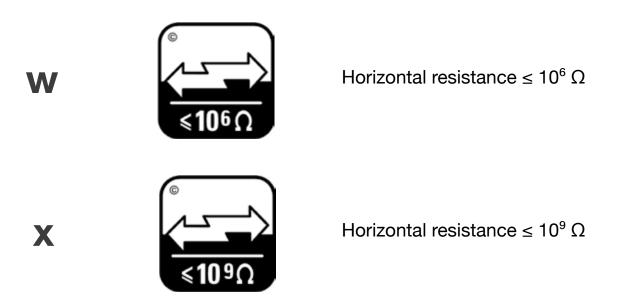
The size of tiles of textiles and resilient floor coverings is determined according to EN ISO 24342 (R+T), EN 994 (T). The pictogram should be accompanied by the determined value.



Tile size

Horizontal electrical resistance

The horizontal electrical resistance of textile, resilient and laminate floor coverings is determined according to EN 1081 (R+L), ISO 10965 (T).



FCSS-Font: any

Total mass

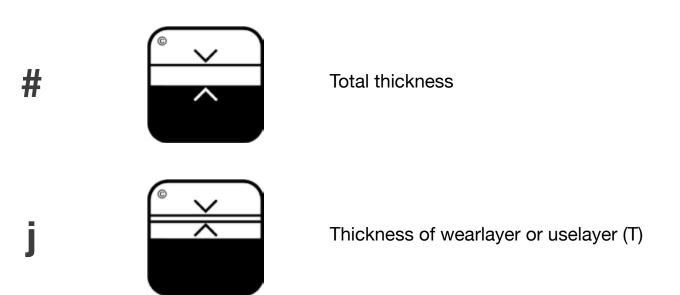
%

The total mass of textiles and resilient floor coverings is determined according to EN ISO 23997 (R), ISO 8543 (T). The pictogram should be accompanied by the determined value.



Total thickness

The total thickness is determined according to EN ISO 24346 (R), EN ISO 24340, ISO 1765 (T), ISO 24337 (L+M).

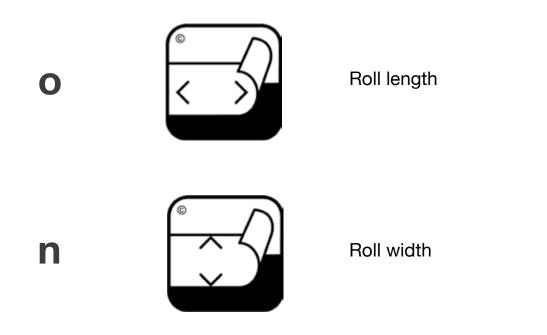


Common symbols for resilient and textile floor coverings

FCSS-Font: resilient and textile

Roll length and roll width

The roll length and roll width of textile, resilient and laminate floor coverings are determine according EN ISO 24341.



Common symbols for resilient and laminate floor coverings

FCSS-Font: resilient and laminate

Residual indention

The residual indentation of resilient and laminate floor coverings is determined according to ISO 24343.



Residual indention

Impact resistance

k

The impact resistance of laminate and resilient floor coverings is specified in EN 13329 (L), EN 14978.



Impact resistance

Common symbols for resilient and laminate floor coverings

FCSS-Font: resilient and laminate

Effect of a furniture leg

The effect of a furniture leg on a resiliet floor covering is determined according to ISO 24343 (all parts).



Effect of a furniture leg

Staining resistance

The staining resistance of laminate and resilient floor coverings is specified in EN ISO 26987 (R) and EN 438-1 (L).

m



Staining resistance

Abrasion resistance

The abrasion resistance of laminate and resilient floor coverings is specified in ISO 24338 (L), EN 660-2 (R).

B

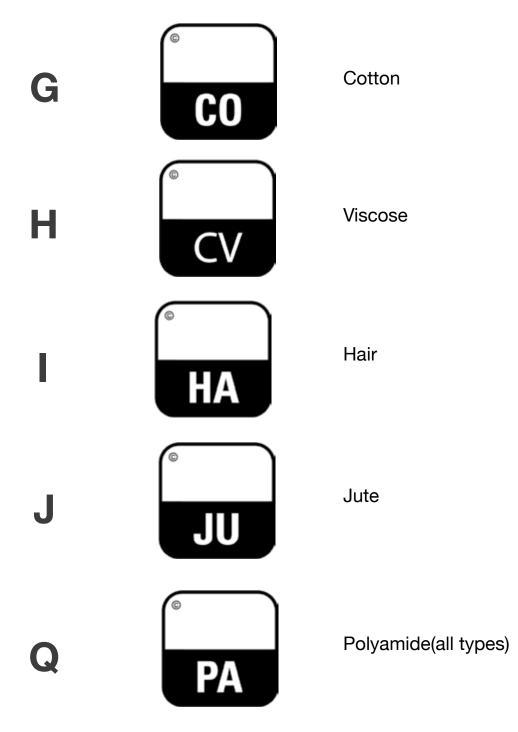


Abrasion resistance

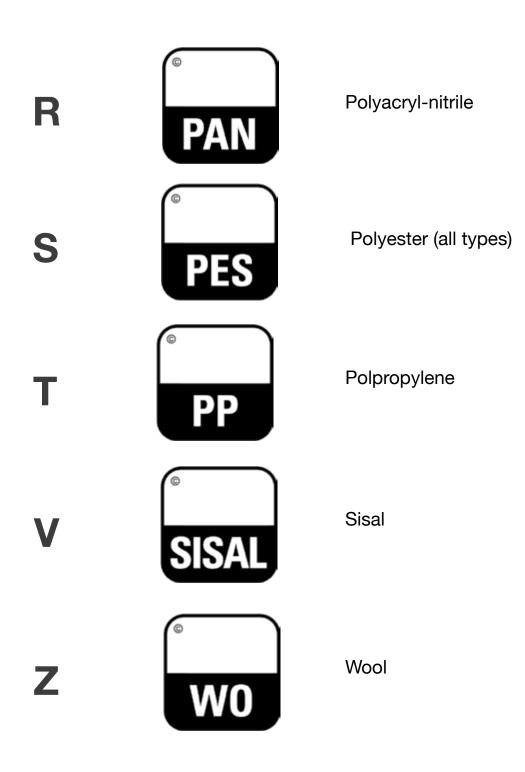
FCSS-Font: textile

Fibre Composition

The fibre composition of the use surface of textiles floor coverings can be identified by the following pictograms and are related to the EU Regulation (EU) No 1007/2011 of the European Parliament on textile fibre names and related labelling and marking of the fibre composition of textile products.



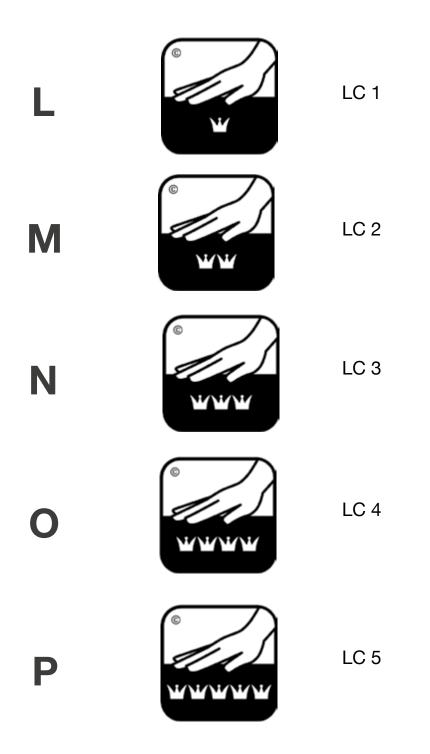
FCSS-Font: textile



FCSS-Font: textile

Luxury Classes

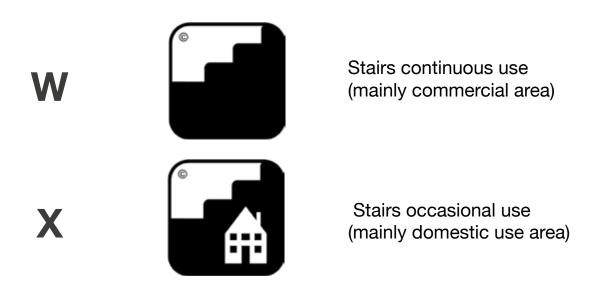
The luxury class of textile floor coverings is specified in EN 1307 (T - wall to wall) and EN 14215 (T - rugs and runers).



FCSS-Font: textile

Stair Suitability

The stair suitability of textile floor coverings is specified in EN 1307 (T - wall to wall), and EN 14215 (T - rugs and runers).



Fraying resistance

The fraying behaviour of textile floor coverings is specified in the relevant product standard EN 1307 (T), EN 1814 (T), EN ISO 10833 (T).

U



Resistance to fraying

FCSS-Font: textile

Light Fastness

The light fastness of textile floor coverings is specified in the relevant product standard EN 1307 (T).



Light Fastness

Sutability for use in incidental humid conditions

The suitability for use in incidental humid conditions specified in EN 1307 (T).

0

K



Suitability under incidental humid conditions

FCSS-Font: resilient

Enhanced slip property

he suitability for use in incidental humid conditions specified in EN 1307 (T).





Suitability under incidental humid conditions

Flexibility

The flexibility of resilient floor coverings is specified in en ISO 24344 (R).





Flexibility of resilient floorings

Resistance to chemicals

The resistance to chemicals of resilient floor coverings is specified in EN ISO 26987 (R).



Resistance to chemicals

FCSS-Font: laminate

Locking strength of mechanically asembled panels

The locking strength is specified in ISO 24224 (I).



Locking strenght

Cigarette resistance

The cigarette resistance of laminate floor coverings is specified in EN 438-1 (L).

С

F

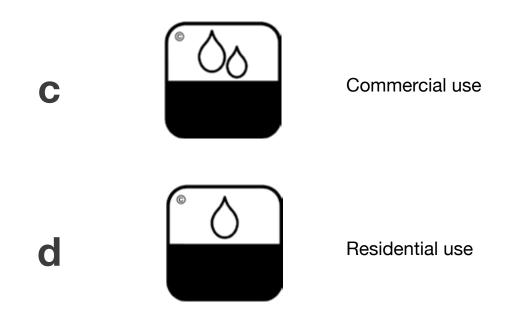


Cigarette resistance

FCSS-Font: laminate

Swelling

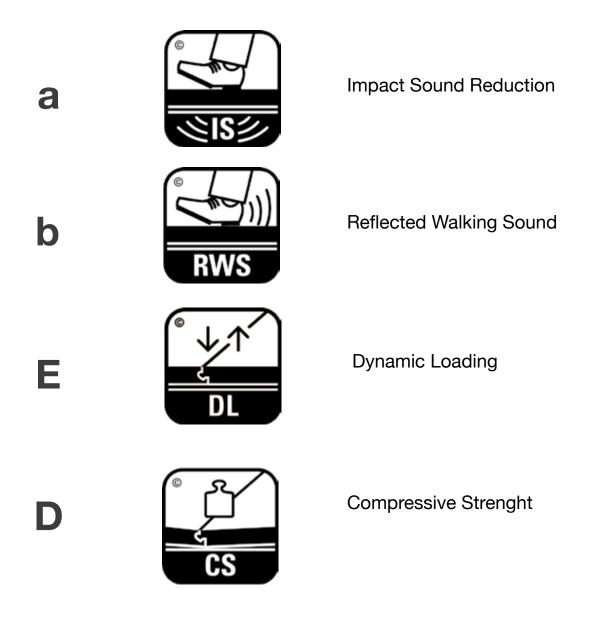
The cigarette resistance of laminate floor coverings is specified in EN 438-1 (L).



FCSS-Font: laminate

Additional symbols for underlays used with laminate floor coverings

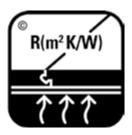
The following pictograms are related to the characteristics of underlays of laminate floor coverings and are determined according to CEN/TS 16354 (L). All symbols below need to be accompanied by the corresponding value of the characteristic, e.g. CS = 10kPa.



FCSS-Font: laminate



e



Thermal Resistance



Water vapour diffusion resistance

Symbols for CE-Labelling

FCSS-Font: CE

Due to the current standstill in the revision of the CPR, EN 14041: 2004/ AC:2006 remains the relevant harmonised standard for CE marking. As the symbols intended for CE marking are not listed in a normative annex in this standard, their use is not permitted under strict compliance with the legal circumstances. In most cases though, there is no objection to using the symbols for providing the value of essential characteristics in the CE-mark and the DOP.

Fire classes

As part of the revision of the EN 14041 standard, the symbols used to identify the fire classes have been revised. Compared to the old symbols, which only communicated the respective fire class, the new symbols are expanded to include additional information that describes the respective condition of the floor covering in the context of the approval test and thus also clearly describes the installation condition in the building.

The letter combinations used for this mean:

1. State of installation

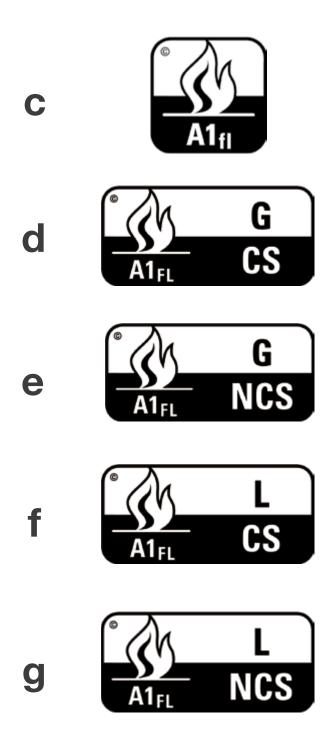
L = loose laidG = glued

2. Type of subfloor

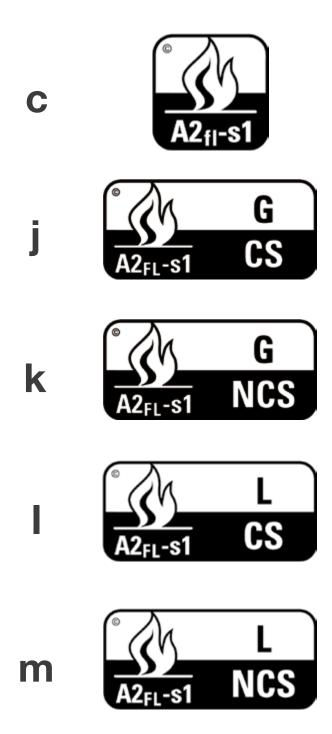
CS = combustable substrate NCS = non combustable substrate

FI indicates hat this fireclass applies only to floorings

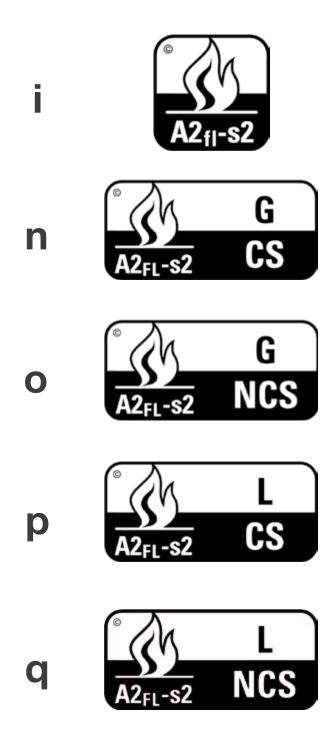
Fireclass A1-fl



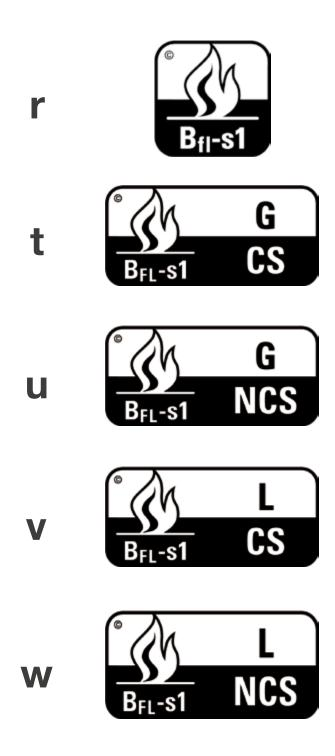
Fireclass A2-fl-s1



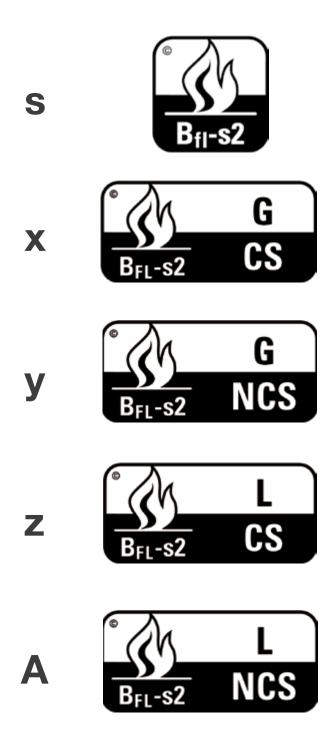
Fireclass A2-fl-s2



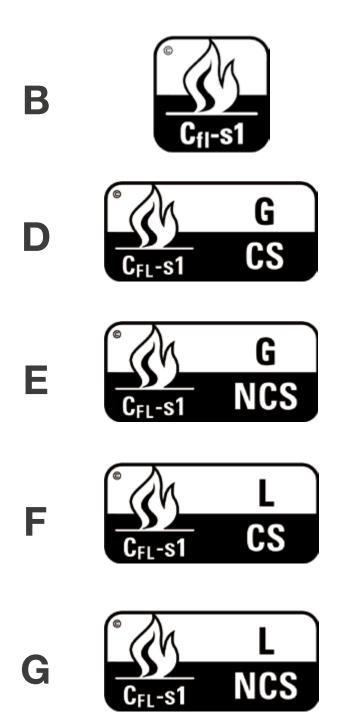
Fireclass B-fl-s1



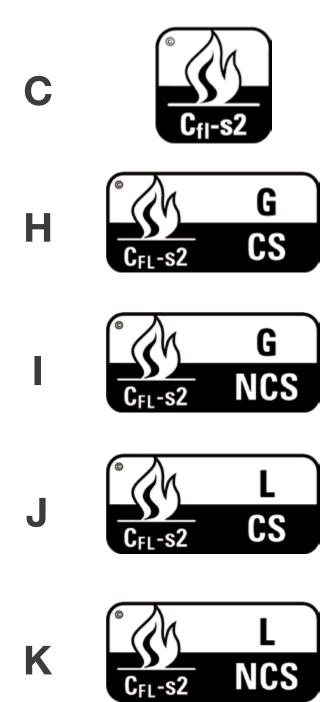
Fireclass B-fl-s2



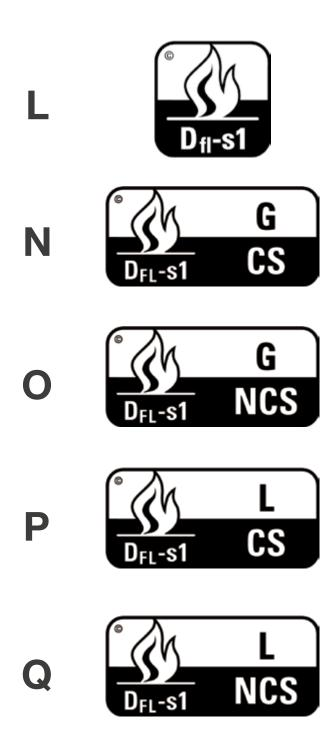
Fireclass C-fl-s1



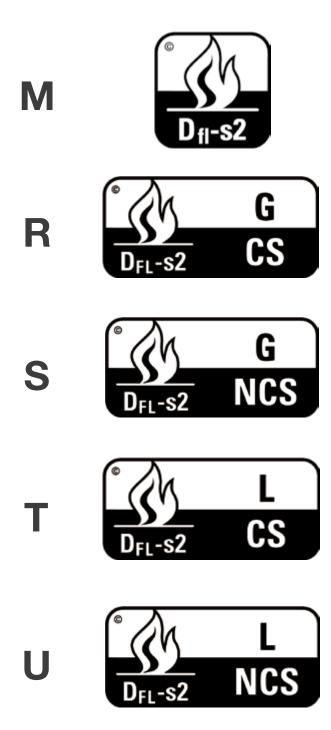
Fireclass C-fl-s2



Fireclass D-fl-s1



Fireclass D-fl-s2



Fireclass E-fl



Fireclass F-fl



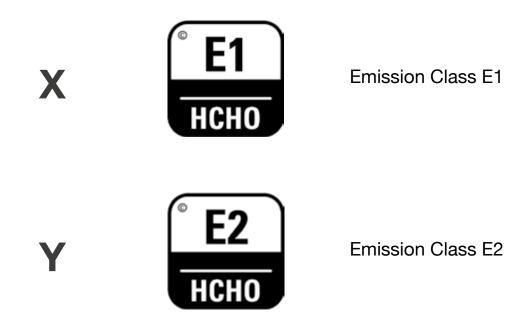
Content of PCP (Pentachlorophenol)

1



Class DL - Content below Detection Limit

Emissions of HCHO (Formaldehyde)



Thermal behaviour (conductivity or resistance)

6

7



Thermal conductivity, extrapolated to 23° C



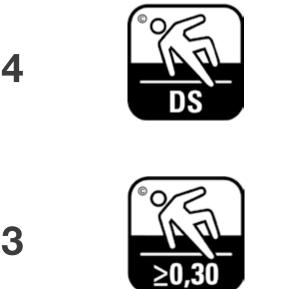
hermal resistance, extrapolated to 23° C

Electrical behaviour

Antistatic - general b measured value to be added to the symbol Antistatic - body voltage below 2,0 kV a Vertical resistance $\leq 10^9 \Omega$ -% static dissipative ≤**10** ⁹Ω Vertical resistance $\leq 10^6 \Omega$ -# conductive ≤106Ω

37

Slip resistance



Declared Slip measured value to be added to the symbol

Slip resistance equal or above 0,3

Watertightness

9



Watertightness (only for resilient floor coverings)

General



The CE -label itself

NPD: No Performance Declared can be used instead of the letters "NPD"

All Symbols can be be download seperately as <u>.jpg- or .eps-packages</u> (zip-files).